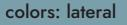
FLAVIA MG

colors: structure
black stainless steel







beige wood (others on request)







FLAVIA MG

Professional coffee machine with GR61 visible dispensing groups, available with mechanical lever dispensing or with programmable coffee doses.

Technical Features

- Available in automatic version (DG) with volumetric dose or with lever (LT control)
- Thermosiphonic system with GR61 groups
- BMS boiler management system
- PID thermal control system
- Dose and temperature setting from the display (DG)
- 1 lever-operated steam wand
- 1 lever-operated mixed hot water wand
- Push-buttons keyboard and display (DG) lever (LT)
- Dual-scale water pressure gauge
- Raised groups with adjustable cup support grid
- Stainless steel and aluminum bodywork

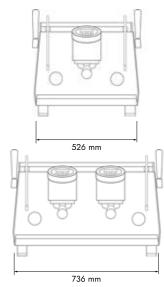
Available Versions

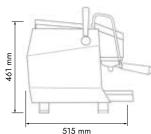
- Automatic 1GR and 2GR
- Lever 1GR and 2GR

Optionals

- Cup warmer
- Side panel LED lighting
- Capsules | pod group kit
- Coffee dispensing counter
- Cloud connection







Groups	Model	Control	Electric Heater	Voltage	Boiler	Weight
1	FLAVIA	DG	2.640 W	220-240 V 380-415 V (3N)	5 L	43 Kg
2	FLAVIA	DG	4.660 W	220-240V 380-415 V (3N)	8 L	56 Kg

